my**super**

Cash Fund

Fund update for the year ending 30 June 2018

This update was first made publicly available on 17 September 2018

What is the purpose of this update?

This document tells you how the my**super** Cash Fund (**Fund**) has performed and what fees were charged. The document will help you to compare the fund with other funds. Shamrock Superannuation Limited prepared this update in accordance with the Financial Markets Conduct Act 2013. This information is not audited and may be updated.

Description of this fund

The Fund is a portfolio invested in cash and short-term bank securities. The objective of the Fund is to achieve modest, stable returns.

Total value of the Fund	\$512,258
Number of investors in the Fund	36
The date the Fund started	30 September 2016

What are the risks of investing?

Risk indicator for mysuper Cash Fund



The risk indicator is rated from 1 (low) to 7 (high). The rating reflects how much the value of the fund's assets goes up and down. A higher risk generally means higher potential returns over time, but more ups and downs along the way.



To help you clarify your own attitude to risk, you can seek financial advice or work out your risk profile at **sorted.org.nz/calculators/investment-planner**

Note that even the lowest category does not mean a risk-free investment, and there are other risks that are not captured by this rating.

This risk indicator is not a guarantee of a fund's future performance. As the Fund has not been in existence for five years the risk indicator is based on the returns data for the period 1 October 2016 to 30 June 2018 and market index returns for the period 1 July 2013 to 30 September 2016. The risk indicator may provide a less reliable indicator of the potential future volatility of this Fund. While risk indicators are usually relatively stable, they do shift from time to time. The risk indicator will continue to be updated in future fund updates.

See the Product Disclosure Statement (**PDS**) for more information about the risks associated with investing in this Fund.

How has the fund performed?

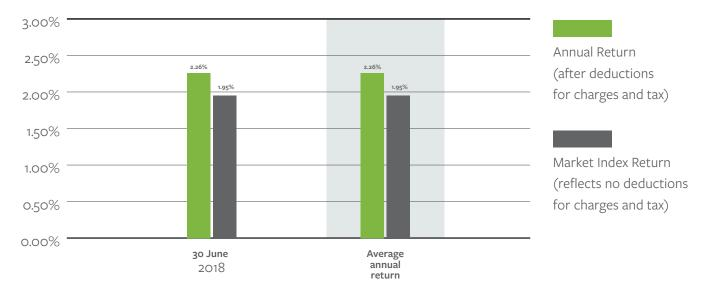
	Past year
Annual return (after deductions for charges and tax)	2.26%
Annual return (after deductions for charges but before tax)	2.37%
Market index annual return (reflects no deduction for charges and tax)	1.95%

The market index annual return is based on the Bloomberg NZBond Bank Bill Index. Imputation credits are included in the market index.



Additional information about the market index is available in the 'Market Index' document on the Offer Register at **disclose-register.companiesoffice.govt.nz** (search for 'my**super** Superannuation Scheme').

Annual Return Graph



This shows the return after fund charges and tax for each year ending 30 June since the fund started. The last bar shows the average annual return since the fund started, up to 30 June 2018.

Important: This does not tell you how the fund will perform in the future.

What fees are investors charged?

Investors in the Fund are charged fund charges. In the year to 30 June 2018 these were:

	% of net asset value
Total fund charges	0.08%
Which are made up of:	
Total management and administration charges	0.08%
Including:	
- Manager's basic fee	0.00%
- Other management and administration charges*	0.08%
Total performance based fees**	0.00%

Other charges	Dollar amount per investor or description of how charge is calculated
Other charges	\$0.00

* The fund charges for next year may be different from the fund charges above, because the management and administration charges for the year covered by this fund update have been reduced by 0.54% by virtue of the Trustee exercising its discretion to apply reserve account funds to meet part of my**super**'s Superannuation Scheme administration expenses that would usually be charged against investment funds. The Fund's total fund charges prior to the reserve account distribution was 0.62%. The actual fund charges deducted in respect of members, after the reserve account distribution, was 0.08%. ** There are no performance fees charged by the Fund.

All fees are inclusive of GST (if any).

Investors may also be charged individual action fees for specific actions or decisions (for example, switching funds).



See the 'Fees' document on the Offer Register at **disclose-register.companiesoffice.govt.nz** (search for 'my**super** Superannuation Scheme') for more information about those fees.

Example of how this applies to an investor

Small differences in fees and charges can have a big impact on your investment over the long term.

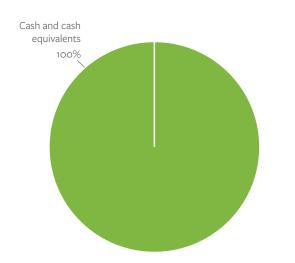
Example of how this applies to an investor

Ben had \$10,000 in the Fund at the start of the year and did not make any further contributions. At the end of the year, Ben received a return after fund charges and tax were deducted of \$237 (that is 2.37% of his initial \$10,000). Ben also paid \$0.00 in other charges. This gives Ben a total return after fund charges and tax of \$226 for the year.

What does the fund invest in?

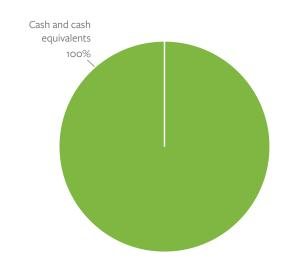
Actual investment mix

This shows the types of assets that the Fund invests in.



Target investment mix

This shows the mix of assets that the Fund generally intends to invest in.



Top 10 investments

Name	Percentage of the net asset value of the Fund	Туре	Country	Credit rating (if applicable)
AMP Capital NZ Cash Fund	100%	Cash and cash equivalents	New Zealand	AA-

The top 10 investments make up 100% of the Fund.

Currency hedging

Asset categories	Benchmark hedging rate	Benchmark range	Actual hedging level as at 30 June 2018
Cash and cash equivalents	No foreign currency exposure	-	-



Additional information about currency hedging is available in the 'SIPO' on the Offer Register at **disclose-register.companiesoffice.govt.nz** (search for 'my**super** Superannuation Scheme')

Key personnel

Name	Current position	Time in current position	Previous or other position	Time in previous or other position	
Bruce Kerr Director, Shamrock 2 year and Superannuation 9 months Limited and Licensed Independent Trustee	-	5	Professional trusteeships:		
	sed	 ASB Bank Limited Staff Provident Fund (current position) 	1 year and 10 months		
		 Dairy Industry Superannuation Scheme (current position) 	7 years and 6 months		
			 Shell NZ Pension Plan (current position) 	10 years and 2 months	
			 Sovereign Staff Retirement Fund (current position) 	1 year and 10 months	
			 Toyota NZ Group Pension Plan (current position) 	2 years and 3 months	
			 Westpac New Zealand Staff Superannuation Scheme (current position) 	16 years and 6 months	
Maree Bennett	Director, Shamrock Superannuation Limited	9 years and 1 month	Senior Solicitor, Accident Compensation Corporation (current position)	18 years and 6 months	
Mark Dossor*	Director, Shamrock Superannuation Limited	5 years and 8 months	Chief Financial Officer, Accident Compensation Corporation	6 years and 5 months	
Philip Newport	Director, Shamrock Superannuation Limited	9 years and 1 month	Fixed Interest Manager, Accident Compensation Corporation (current position)	19 years and 7 months	

*Mark Dossor resigned as a director of Shamrock Superannuation Limited on 6 July 2018.

Further information



You can also obtain this information, the PDS for the Scheme, and some additional information from the Offer Register at **disclose-register.companiesoffice.govt.nz** (search for my**super** Superannuation Scheme).

my**super**

my**super** Freepost 130993 PO Box 242 Wellington 6140

0508 MYSUPER (0508 697 873) hello@mysuper.co.nz